


Success! Make it your story!

International Medical Graduates Session

Dr. Polyanna Katsafourou

MD MS Clin Ed MRCOG(Eng) FRCS(Ca)
Assistant Professor Department Obstetrics & Gynecology,
Dalhousie University
Nova Scotia Health Authority
CRHCC



Keep a positive outlook

- As a candidate you have met specialty-specific training requirements in a program that the Royal College has recognized and approved
- Make your experience, including your life experience, work for you
- # It should be just one more 'day at the office'

Know your timeline

Important dates and venues

- Obstetrics & Gynecology Written
 MCQ based component of the exam that extends over two days at Regional Examination Centres
- Obstetrics & Gynecology OSCE,
 Applied component of the exam that takes place in Ottawa at La Cite Collegiale: 801 Aviation Pkwy, Ottawa, ON K1K 4R3

and

♦All those special personal/family dates between now and then...

Plan your study material


My 'must read' list

- SOGC Guidelines
- CDC website

Other resources

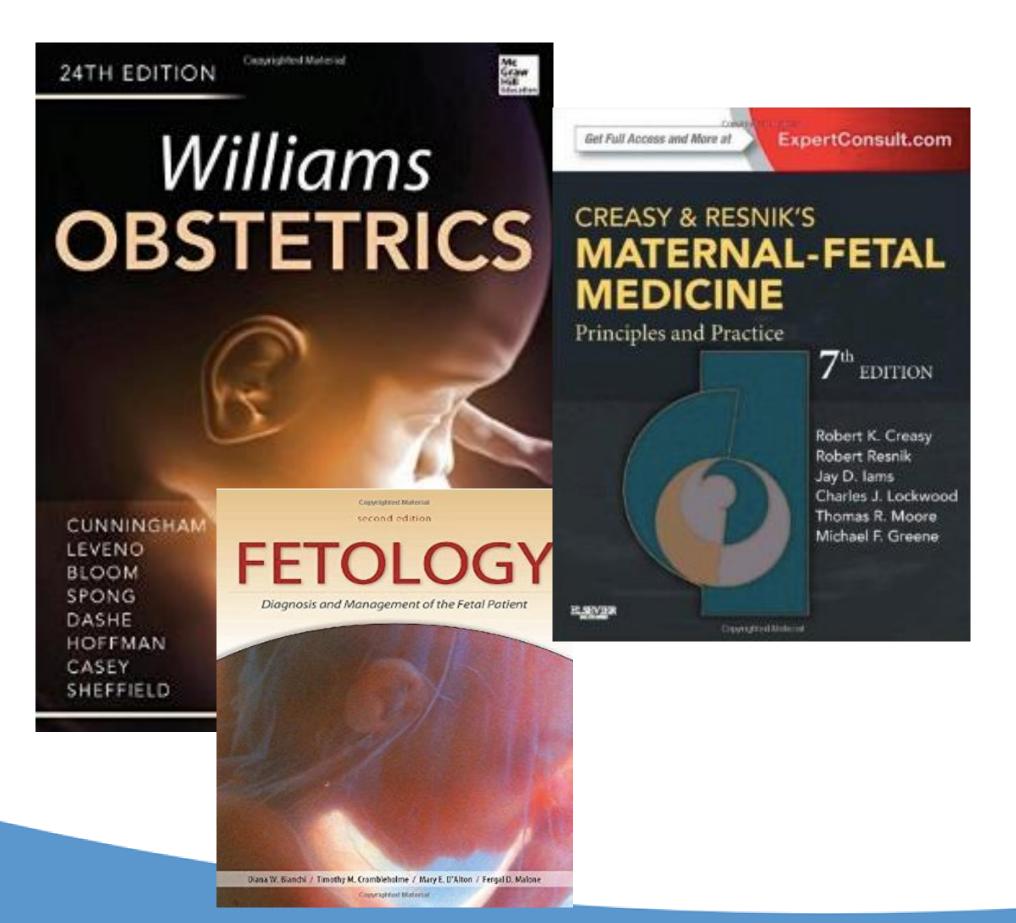
- Up to Date
- RCOG/NICE guidelines
- ACOG guidelines
- Textbooks
 - How to read a paper by Trisha Greenhalgh
 - Manual of an Obstetric Emergency Course: MOET, PROMPT, ALARM, ALSO etc

The list can expand, **remember** your time is limited by all your real life professional and personal ongoing responsibilities

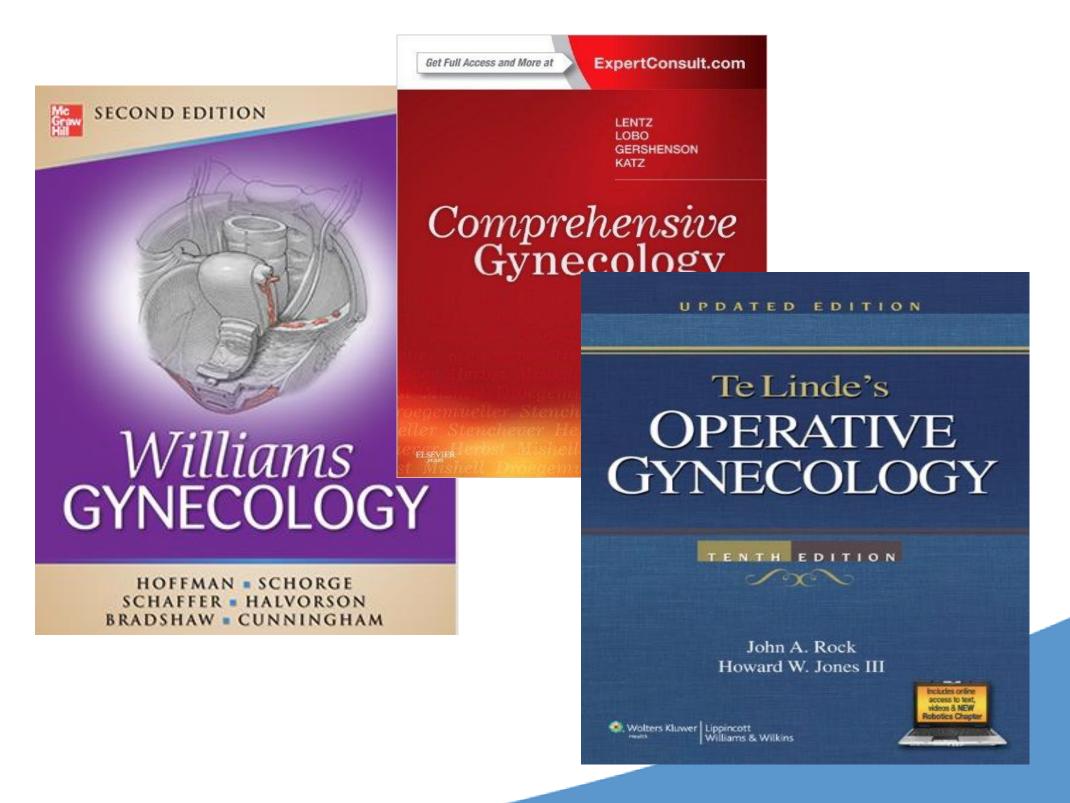


Standard Textbooks

Obstetrics & MFM



Gynecology, general & operative



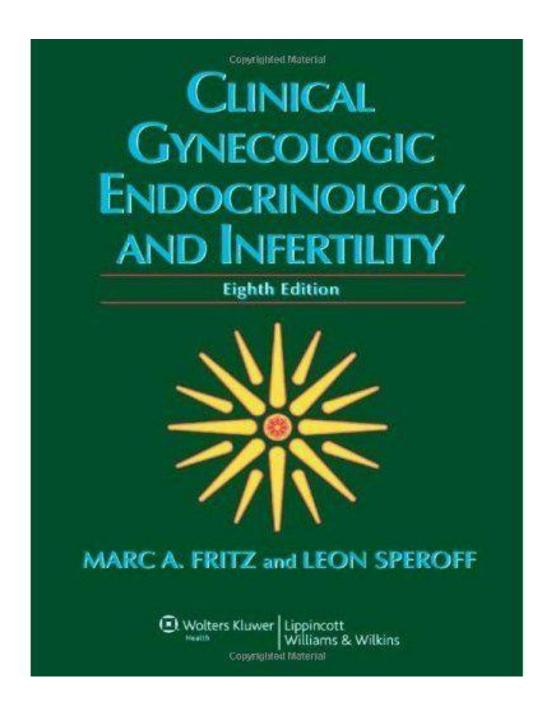


CANADIAN OBSTETRICS AND GYNECOLOGY REVIEW PROGRAM™

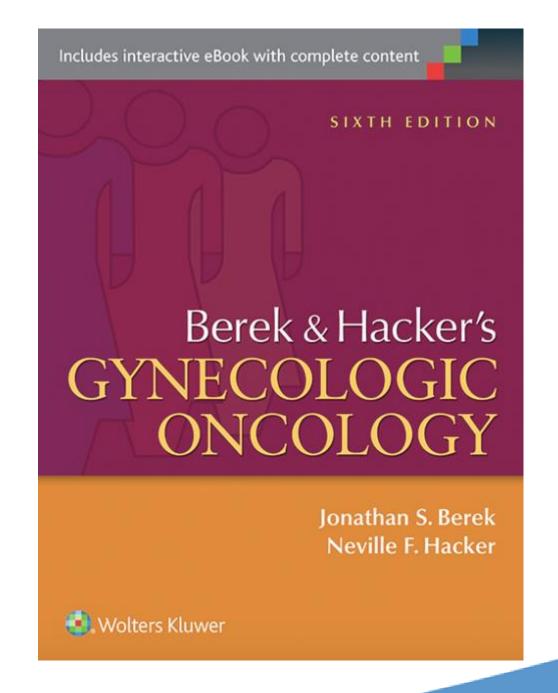
PROGRAMME CANADIEN DE RÉVISION EN OBSTÉTRIQUE ET GYNÉCOLOGIE™

Standard Textbooks

REI



GyneOnc






CANADIAN OBSTETRICS AND GYNECOLOGY REVIEW PROGRAM™

PROGRAMME CANADIEN
DE RÉVISION EN
OBSTÉTRIQUE ET GYNÉCOLOGIE^{MC}

Online Resources

- UpToDate
- Clinical Practice Guidelines
 - SOGC:
 - http://sogc.org/clinical-practice-guidelines/
 - ACOG:
 - http://www.acog.org/Resources And Publications
 - RCOG:
 - https://www.rcog.org.uk/en/guidelines-researchservices/guidelines/
 - ASRM:
 - http://www.asrm.org/Guidelines/



How to create your revision material

Create/collate your own bank of questions

- Treat every guideline/chapter/article you read as a possible source of questions
- MCQs basic science such as biology, physiology, pathophysiology, pharmacology, and epidemiology/statistics facts contained in guidelines lend themselves to MCQs
- OSCE any interaction with a patient/relative/neighbor can generate a possible scenario for an APPLIED exam station

How to create your revision material

Use the SOGC guidelines effectively for your revision:

- Read carefully the first time to create your own LIST of MCQs
- The guideline introduction will contain important info on the basic science/pathophysiology related to the guideline topic
- Recommendation points are crucial and likely to represent points in an OSCE station


Set up practice time for questions; real time practice

- each MCQ sitting takes you through 100 to 110 questions in 3hrs
- each OSCE/applied station is 15'

If you have a list of 50-60 MCQs you should be timing yourself to max 90'


It is easy to recite lists with students and even your kids timing you

It is important to time yourself; exam-manship is a skill; knowledge is not the only thing you need to see yourself through the exam-



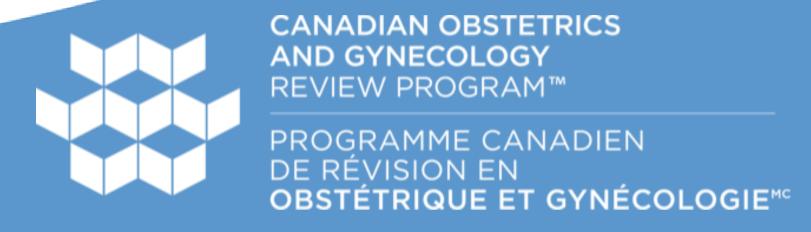
Vary your study approach and environment

- At the office, at your desk, during a drive, doing chores, at your favorite coffee spot
- Practise with a partner: students -medicine or any other healthcare professional, residents of OBGYN or Family medicine at any level of training
- Keep your eye on the timer
- Have/write a planned approach to topics:
 - OBS, by trimester or maternal/fetal aspects prenatally -at delivery-postnatally etc.
- Gynecology, by investigations, surveillance, treatment, others to involve etc.



- Treat every patient encounter as a possible applied examination scenario: consider the knowledge aspects as well as the communication aspects of the interaction
- Interactions with other healthcare professionals can be another practice opportunity as well as an applied exam scenario
- Treat everyday situations as an opportunity to practice skills of prioritization, time management, co-ordination of teams
- Involving and mobilizing other experts and resources place yourself outside your local practice and consider other professionals that you may involve in the plan of care

Organization, teamwork, professionalism, communication and decision-making skills form part of the Medical Expert that the exam process is aiming to identify



Keep yourself going - reward yourself!






CANADIAN OBSTETRICS AND GYNECOLOGY REVIEW PROGRAM™

Practice with others vs practice by yourself

- try practising with others but if it doesn't suit you, let it go
- consider practising with students residents colleagues

Keep yourself going - active learning!







CANADIAN OBSTETRICS AND GYNECOLOGY REVIEW PROGRAM™


Plan for days of success

MARK: Dates and venues

PLAN: the details

- Book your tickets and accommodation
- Plan your outfit
- Pack light

...add some comfort and relaxation to it all!

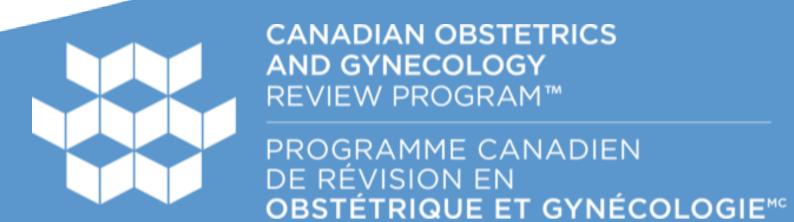


- Know your timeline
- Know your material
- Take one day at a time
- Motivate-bribe-reward yourself

On the day:

Be yourself!






Success!

Its your story!

Good luck!





CANADIAN OBSTETRICS AND GYNECOLOGY REVIEW PROGRAM™